### ermes.premium 1246

#### Model Code F5697

date of issue 12-03-24 revision 00 revision of 10-04-24 (the present replaces any previous versions)

**Designer:** centro studi interno.

Structure: pinewood, beech-wood and multilayer covered with

polyurethane foam

Spring system: elastic webbing

Seat Padding: seat cushions in ecological polyurethane foam covered

with 100% polyester layer.

Back Padding: back cushions in ecological polyurethane foam covered

with 100% polyester layer

Arm Interior: armrests in ecological polyurethane foam covered with

100% polyester layer.

Removability: not available

**Sewing:** covers are feasible with tone-on-tone stitching or, upon request, with contrast stitching in the colors available. Cuts and sewing on leather covers differ from cuts and sewing on fabric covers.

Mechanisms: the model is equipped with manual flip-up headrests on the backs. With lifted backrests, the seat depth increases by 17 cm and the total height reaches 115 cm. The model is also equipped with adjustable armrests. With armrests completely stretched outwards the length of the sofa increases by 12 cm per armrest side. Recliner versions feature electric recliner mechanisms operated by a button panel (PUL M6) positioned on seat cushion sides and manual flip-up backrests. With open recliner and backrest with flip-up headrest the total depth of the model reaches 188 cm. The model cannot be placed next to a wall. With lifted backrests the model needs to be placed at minimum 15 cm from the wall. Recliner versions with open recliners and lifted backrests need to be placed at minimum 50 cm from the wall.

Standard feet: PM2305 h.19 cm front feet and PM2188 h.15 cm rear feet, in metal with standard finish ANTIQUE BRONZE. Alternatively, it is possible to choose among the standard finishes available on the sample book. The sample book also includes "special" finishes, available with a price upcharge, subject to production approval. Some versions may be equipped with hidden feet with a supporting structural function.





#### Density of seat and back kg/cbm (±5%) (1)

Markets	Seat	Back
1	35 Medium	24
D - NL - CH	35 sostenuto hard	28 hard
USA - California	35 soft	24 soft
GB	37 fire retardant	30 fire retardant
Others	35 Medium	24

<sup>&</sup>lt;sup>(1)</sup>Density: volume mass apparently determined on materials without any kind of covers and Containly, volunter mass apparently occurrence in materials and an according to the UNI EN ISO 485 regulations. Indicated values refer to production averages; the Company reserves the right, if needed, to make changes to the declared technical characteristics. Before use, if its advasable to look at the SAFEY INFORMATION TECHNIQUE for info regarding use and protection of people and of the environment, in compliance with existing EEC regulations.

#### Coverings

	suggested	not suggested	not possible	
thick leathers	✓			
thin elastic leathers	✓			
natural leathers	✓			
fabric*	✓			
microfibre*	✓			
leather + split			✓	
DeLuxe*			✓	
multi colour**			✓	
multi-category**			✓	
multi covering**			✓	

Please note: for not removable models, only one colour fabric covers are available

<sup>\*</sup> Deluxe, Fabrics and microfibers are not available for the U.K. - USA/CA - IE market





PUL M6

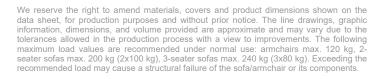
#### Feet





#### Ottoman

Ottoman				



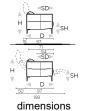


Model Code F5697

## ermes. premium 1246



L Length - H Height - D Depth - SH Seat Height - SD Seat Depth Dimensions refer to maximum sizes of the version with closed mechanism (where available).













version code

Description





L 210 H84 D97 SH47 SD54 3 0 0

L 85 H84 D97 SH47 SD54 B 6 8

L 85 4 H84 D97 SH47 SD54 B 6 9













L 85 H84 D97 SH47 SD54 C 3 6 rf el.rec.mini



Ihf el.rec.mini



facing chair



L 95 H84 D97 SH47 SD54 173 elec.rec.chair

L 95 H84 D97 SH47 SD54 17 4 elec.rec.chair













L 105 H84 D97 SH47 SD54 114 rhf maxi chair

















L 148 H84 D97 SH47 SD54 3 9 6 1 lft arm fac.2str elec.rec.



L 168 H84 D97 SH47 SD54 2 5 1 1 right arm fac.2 1/2 str



L 168 H84 D97 SH47 SD54 252 1 left arm fac. 2



L 168 H84 D97 SH47 SD54 G 0 6 rhf 2 1/2 seater



L 168 H84 D97 SH47 SD54 G 0 7 Ihf 2 1/2 seater el.rec.

page 2/3

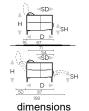
fold following the dotted line



# ermes. premium 1246



L Length - H Height - D Depth - SH Seat Height - SD Seat Depth Dimensions refer to maximum sizes of the version with closed mechanism (where available).













version code

Description



L 188 H84 D97 SH47 SD54 3 2 0 1 left arm facing 3

L 188 H84 D97 SH47 SD54 4 0 3 1rgt arm fac.3str elec.rec.

L 188 H84 D97 SH47 SD54 4 0 4 11ft arm fac.3str

L 95 H84 D153 SH47 SD110 41 0 chaise lon.rhf arm fac

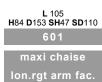








L 95 H84 D153 SH47 SD110 420 chaise lon.lhf arm fac





L 263 H84 D153 SH47 SD54 W G 8

fold following the dotted line

